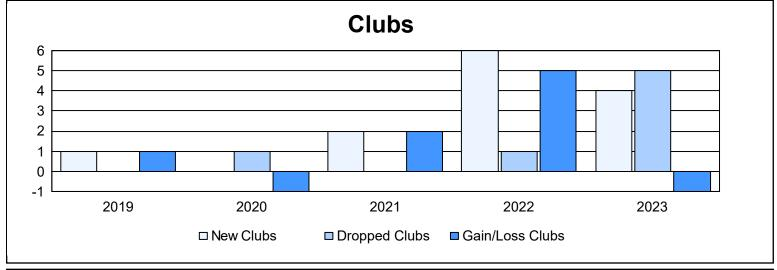
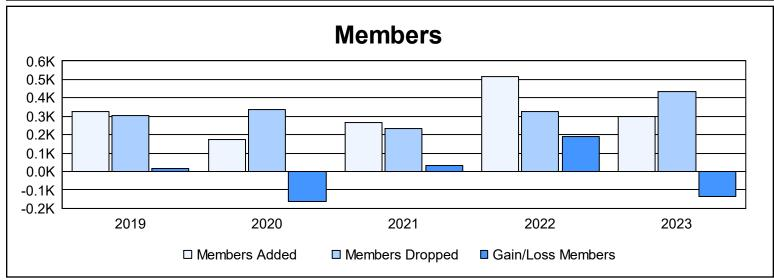
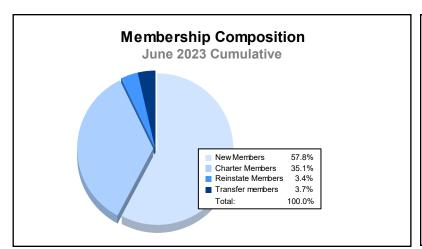
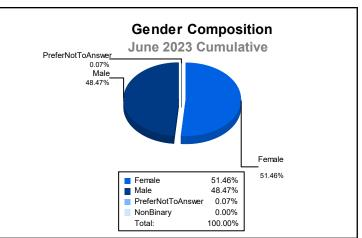
District LB 4 As of June 2023 Cumulative

Year	New Clubs	Dropped Clubs	Gain/ Loss Clubs	New Members	Charter Members	Reinstate Members	Transfer Members	Total Member Added	Total Members Dropped	Gain/ Loss Members
2018-2019	1	0	1	264	37	10	12	323	305	18
2019-2020	0	1	-1	134	5	21	11	171	336	-165
2020-2021	2	0	2	190	56	9	11	266	236	30
2021-2022	6	1	5	221	212	71	13	517	328	189
2022-2023	4	5	-1	171	104	10	11	296	434	-138
Average	3	1	1	196	83	24	12	315	328	-13









MBR0065 Page 2 of 2 9/8/2023 4:12:03PM